How to Check Progress in PowerSchool (Report Cards)

- 1. Login to your PowerSchool Account. If you have never logged into PowerSchool, follow these steps.
 - a. Go to: https://www.cassd63.org/
 - b. Click on "Parents & Students"



c. Choose "Parent and Student Resources"

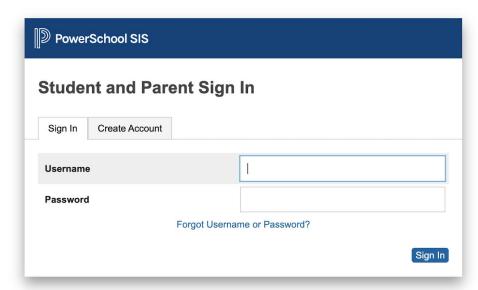
Parent and Student Resources

Parent & Student Quick Access

Useful Links For Parents

- CARE Parent Organization
- PowerSchool
- Google Classroom
- MySchoolBucks Access
- Raz Kids
- Spelling City
- McGraw Hill
- Pearson
- Power School
- World Book Online
- Discovery Streaming
- Tumblebooks
- o IXL

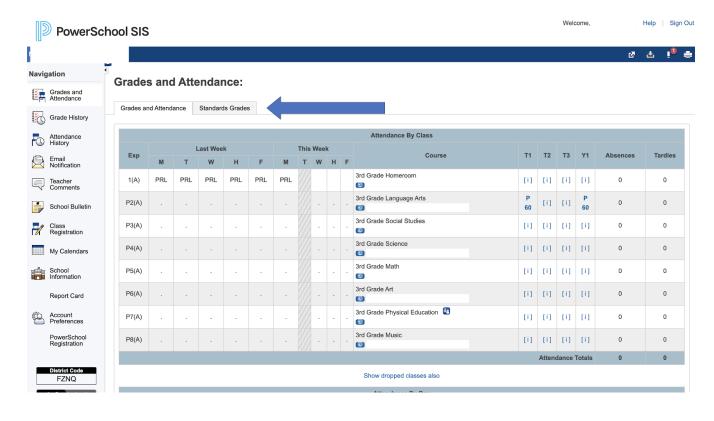
- e. Login using your credentials. If you do not know your credentials, contact:
 - i. Maggie Skurzewski at Concord Elementary School: MSkurzewski@cassd63.org
 - ii. Maggie Adelman at Cass Junior High School: MAdelman@cassd63.org



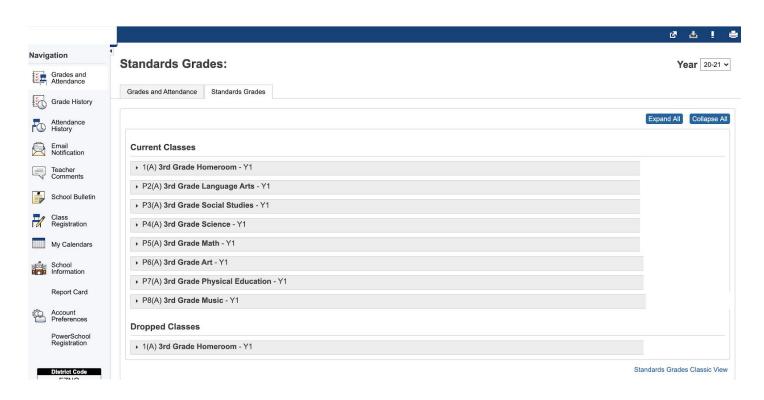
Copyright © 2005-2020 PowerSchool Group LLC and/or its affiliate(s). All rights reserved.

All trademarks are either owned or licensed by PowerSchool Group LLC and/or its affiliates.

- 2. Once you are logged into your PowerSchool Account, please follow these steps:
 - a. Click on the "Standards Grades" tab



3. Click on "Expand All"



4. Once you click "Expand All" you will see each standard that has been assessed and your student's progress with that standard.